

SPECIFIATIONS

: 1 Form A, 1 Form C

1 Form A (K type) 1 Form C (K type)

: 250 VAC/ 28 VDC

(16A version available for 1 Form A)

2 Form C

: Silver Allov

: 400 VAC

: 16 A

: 12 A

: 8 A

: 4000 VAC

: 3000 VAC

: 2000 VAC

: 0.48 W (approx)

: 10 <sup>5</sup> operations through NO : 3 x 10 <sup>4</sup> operations through NO / NC

: 10 6 operations

: 100 milli Ohms

: 5000 VRMS

: 1000 VRMS

: 10 KV b/w coil &

: 1000 MegaOhms at 500 VDC, 25 °C,

: 10 milli sec.(Typ)

: 6 milli sec.(Typ)

: -40 °C to +85 °C

: 12 gms (approx)

Contact Arrangement

Contact Material

Contact Rating Rated Voltage

Max. Switching Voltage

Max. Continous Current

1 Form A, 1 Form C

Max. Power Rating

1 Form C (K type)

2 Form C

1 Form C

2 Form C

Life Expectancy
Electrical

Mechanical

Dielectric Strength

Contact Resistance (Initial)

Between Contact & Coil

Between Open Contacts

Imulse Witstand Voltage

Insulation Resistance

Nominal Voltage

Nominal Voltage

Ambient Temperature

Weight

Operate Time at

Release Time at

Nominal Coil Power

at 230 VAC/ 24 VDC

1 Form A (K), 1 Form C (K)

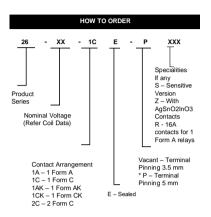
## **0/E/N** 26

## MINIATURE HIGH POWER RELAY

- Low Height
- Dust Protected/ Sealed (RT III)
- 10kV Impulse Voltage Withstanding Capacity (As per IEC 61000-4)
- 5kV Dilectric Strength
- International Standard Footprint
- Compact High Performance
- UL Approved (E209843)

COIL DATA			
Nominal Voltage VDC	Pick-up Voltage VDC	Drop-out Voltage VDC	Coil Resistance Ohms ± 10%
5	3.5	0.5	50
5*	4	0.5	62.5
6	4.2	0.6	75
12	8.4	1.2	300
12*	9.6	1.2	360
24	16.8	2.4	1200
24*	19.2	2.4	1440
48*	38.4	4.8	5358

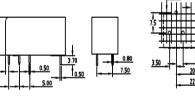
\*Sensitive version Note: Non-Sensitive versions available for 1 Form A, 1 Form C & 1 Form AK/CK versions only.



\*Dual Pitch option (P version) available only for the Series 26-1A/1C type relays. Form 1AK/1CK & 2A/2C relays has 5mm pinning by default.

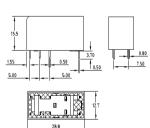
## 3.50 DIMENSIONS 3.50 3.50 3.50 7.50

1 Form C (3.5 mm Pinning)

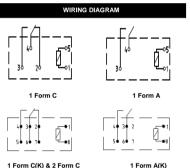


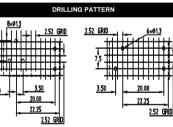


1 Form C (5 mm Pinning)

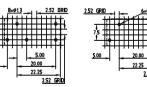


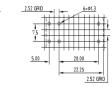
1 Form C(K) & 2 Form C





1 Form C (3.5 mm Pinning) 1 Form A (3.5 mm Pinning)





1 Form C(K) & 2 Form C 1 Form A(K)

5.00

22.25

## Typical Applications :

Industrial Electronics, PLCs, Timers, EV Chargers, Office Automation, UPS, Home Appliances, etc.

All dimensions are in mm. Specifications subject to change without notice. Tolerance unless otherwise specified is  $\pm$  10%.